

## WHEELCHAIR RANGE

aspire for...

Comfort
Posture
Mobility









REHAB RX



ASSIST 2



TRANSIT 2



LITE TRANSIT



www.aspirecare.com.au 1300 133 120



## aspire EVOKE 2

### Lightweight & Highly Adjustable

The Aspire EVOKE 2 and EVOKE 2 HD are highly adjustable, lightweight, aluminium wheelchairs designed to enable a personalised fit for every user. A comprehensive range of compatible accessories is available for increased independence and enhanced clinical outcomes.



### **FEATURES**

Frame: Folding Lightweight Aluminum

Legrest: Swing-away & Removable

Height & Angle Adjustable **Footrest:** 

Armrest: Swing-back & Removable

Quick Release, Solid 24" Tyres, Wheels: Height & Depth Adjustable

**Castors:** 8", Height & Angle Adjustable

**Brakes:** Easy Access Push-to-Lock Brakes

Depth & Height Adjustable Seat:

**Backrest:** Height, Tension, Angle & Depth Adjustable

Dacron Fire Retardant Fabric **Upholstery:** 

Contoured Overlay is optional, **Cushion:** 

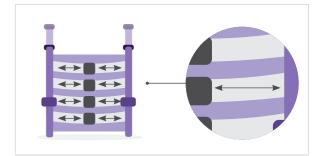
Standard cushion Included

Weight: From 14.8kg (SWL 140kg - HD 180kg)



### OPTIONAL CONTOURED PADDED OVERLAY

This offers the user increased comfort and is ideal for those who are in their wheelchair for longer periods of time. The contouring assists in positioning and pressure distribution, while the fabric allows air movement, increasing breathability. It is easily removed for washing.



### **CUSTOMISABLE BACKREST**

Tension Adjustable

✓ Angle Adjustable

Height Adjustable















SEAT WIDTH	CODE
350 mm (14")	MWS449500
400 mm (16")	MWS449510
450 mm (18")	MWS449520
500 mm (20")	MWS449530
570 mm (22")	MWS449540 (HEAVY DUTY model)
610 mm (24")	MWS449550 (HEAVY DUTY model)

### **OPTIONAL ACCESSORIES**

- Elevating Legrest
- Advanced Articulating **Elevating Legrest**
- Stump Supports
- Oxygen Bottle Holder
- Brake Extensions
- Lateral Supports
- Contoured Padded Overlay
- Gutter Arm Rests
- Drum Brakes

- Anti-tip Bars
- IV Pole
- Safety Belt Camber Kit
- Calf Straps
- Headrest Assembly
- Extended Back Canes 18" - 21"







**ADJUSTABLE** 

\*For Detailed Features, Specifications and Accessories see pages 14 - 20

Aspire EVOKE 2 is crash tested to AS/NZS3696.19

Rear axle

## aspire EVOKE 2 JNR



All the adjustable features of the EVOKE 2 have been reduced in size to suit the unique needs of children, including smaller 16 inch rear wheels.

### **CUSTOMISABLE BACKREST**

- Depth Adjustable
- (V) Angle Adjustable
- (V) Height Adjustable







### **FEATURES**

HEIGHT ADJUSTABLE DEPTH ADJUSTABLE

Folding Lightweight Frame: Aluminum

Swing-away & Removable

Height & Angle Adjustable Footrest:

Height Adjustable & Armrest:

Removable

Quick Release, Solid 20" Tyres Wheels:

8", Height & Angle **Castors:** 

Adjustable

**Brakes:** Easy Access Push-to-lock

Height & Depth Adjustable Seat:

Height, Angle & Depth **Backrest:** Adjustable

Contoured Overlay is Optional,

**Upholstery:** Standard Cushion Included

Cushion: Included Weight: From 14kg

\*For Detailed Features, Specifications and Accessories see pages 14 - 20













ed	SEAT WID
the	300 mm (1
70	Aspira EVOVE 2 I

SEAT WIDTH	CODE
300 mm (12")	MWS449560

Aspire EVOKE 2 JNR is crash tested to AS/NZS3696.19

## aspire REHAB RX JNR

The Aspire REHAB RX JNR is designed for advanced postural support and pressure care for children via easy repositioning and advanced adjustability.

ADVANCED COMFORT Breathable PU coated multi-stretch fabric on seat and back cushions ensure optimal skin microclimate, comfort and improve pressure care outcomes.

TILT-IN-SPACE (TIS) Functionality promotes improved positioning. As well as this, it allows body

areas.

CUSHIONING Multi-layer, castellated seat and back cushions with internal postural reinforcement optimise comfort and positioning.







**FEATURES** 

Frame:

Legrest:

Footrest:

**Armrest:** 

Wheels:

**Castors:** 

**Brakes:** 

**Backrest:** 

**Headrest:** 

**Cushion:** 

Weight:

**Upholstery:** 

Seat:



BACKREST



Swing-away, Removable, Padded

& Elevating Articulated

Height & Angle Adjustable

Height & Depth Adjustable

& Push-to-lock Handbrakes

Depth & Width Adjustable

Adjustable, Removable

Height, Depth, Angle & Width

PU Breathable Multi-stretch

6", Height Adjustable

Quick Release, Solid 20" Tyres,











TILT-IN-SPACE

















\*For Detailed Features, Specifications and Accessories see pages 14 - 20

CODE

Rigid Steel

Aspire REHAB RX JNR is crash tested to AS/NZS3696.19















## aspire REHAB RX Advanced Tilt-In-Space

The REHAB RX is geared towards the high needs, rehabilitation environment. Highly configurable and with pressure care cushioning surfaces, the REHAB RX is designed for the user with more complex



#### **FEATURES**

Seat:

Frame: Rigid Steel Frame

Swing-away, Removable, Padded Legrest:

& Elevating Articulated

**Footrest:** Height & Angle Adjustable

Removable, Height & Depth Adjustable Armrest:

Quick Release, Solid 24" Tyres, Wheels: Height & Depth Adjustable

6", Height Adjustable **Castors:** 

Attendant Operated Drum Brakes **Brakes:** 

& Push-to-lock Handbrakes

Depth. Width & Height Adjustable

Height, Tension & Angle Adjustable **Backrest:** 

Height, Depth, Angle & Width **Headrest:** 

Adjustable, Removable

PU Breathable Multi-Stretch Fabric Covers **Upholstery:** 

Multilaver Castallated Back and Seat Cushion **Cushion:** 

Covered in Breathable PU Fabric

Weight: From 41kg

\*For Detailed Features, Specifications and Accessories see pages 14 - 20

#### **OPTIONAL ACCESSORIES**

A wide range of accessories to meet clinical needs

- Base Frame Extension
- 20" or 16" Alternative
- Wheels
- Therapist Adjustment Kit
- Stump Supports
- Safety Belt
- · Oxygen Bottle Holder
- Meal Tray
- Anti-tip Bars
- IV pole

### **HEAD SUPPORT** Easy-to-adjust neadrest offers the user superior support & comfort. operated brakes Breathable hygiene -PU surfaces, easy to clean Swing-back armrests (height and depth adjustable option CUSHION available) Quick release wheels, height & depth Articulated, swing-away, removable and padded Height & angle adjustable 6" adjustable footrests castors

### THE HIGHLY ADJUSTABLE FEATURES FULFILL MANY CLINICAL REQUIREMENTS GEARED TOWARDS COMFORT AND SUPPORT



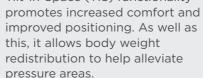
adiustable













### **SUPPORT SURFACES:**

- Multi-layer foam construction with castellated top layer for enhanced comfort, pressure redistribution and durability
- Breathable PU multi-stretch cover for improved pressure redistribution and skin micro-climate management

#### **BACKREST - CONTOURED:**

- Gentle lumbar build up for postural support
- Moderate lateral supports for assisted midline sitting

#### **CUSHION:**

- Integrated positioning skeleton for enhanced sitting posture
- Fabric tensioners provide a smooth support surface
- Gentle abductor and adductor contouring provide improved postural support

### ARTICULATING ELEVATING LEGRESTS

Padded Legrests mirror the anatomical range of movement at the knee joint, ensuring thighs don't elevate as legs are raised. This facilitates better postural support and maximises the skin contact area for pressure redistribution.

### INFECTION CONTROL Easy to clean surfaces. **CUSTOM COMFORT**

After-market backrests & cushions ensure flexibility



### **SAFETY IN DESIGN**

Padded fittings and supports keep the user safe and secure at all times.

Aspire REHAB RX is crash tested to AS/NZS3696.19







SEAT WIDTH	CODE
410 - 460 mm (16" - 18")	MWS449710
460 - 510 mm (18" - 20")	MWS449720
510 - 560 mm (20" - 22")	MWS449740









## aspire REHAB RS Classic Tilt-In-Space

The REHAB RS is an ideal solution for Aged Care and Community users who requires increased postural support and bodyweight redistribution. A reclined position is easily achieved, making the REHAB RS also a great option for those who fatigue easily.



### **FEATURES**

Rigid Steel Frame Frame:

Swing-away, Removable, Padded & Elevating Legrest:

**Footrest:** Height & Angle Adjustable

Removable, Height & Depth Adjustable Armrest:

Quick Release, Solid 24" Tyres, Wheels:

Height & Depth Adjustable

**Castors:** 6", Height Adjustable

Attendant Operated Drum Brakes **Brakes:** 

& Push-to-lock Handbrakes

Seat: Depth, Width & Height Adjustable

Height, Tension & Angle Adjustable **Backrest:** 

Height, Depth, Angle & Width **Headrest:** Adjustable, Removable

**Upholstery:** PU Breathable Multi-Stretch Fabric Covers

**Cushion:** Standard Foam Comfort Cushions on Back & Seat

Weight: From 40.7kg

\*For Detailed Features, Specifications and Accessories see pages 14 - 20

### **OPTIONAL ACCESSORIES**

A wide range of accessories to meet clinical needs

- Base Frame Extension
- 20" or 16" Alternative
- Wheels
- Therapist Adjustment Kit
- Stump Supports
- Safety Belt
- Oxygen Bottle Holder
- Meal Tray
- Anti-tip Bars
- IV pole



### THE HIGHLY ADJUSTABLE FEATURES FULFILL MANY CLINICAL REQUIREMENTS GEARED TOWARDS COMFORT AND SUPPORT













### LOW TO MEDIUM LEVEL REHABILITATION SOLUTION

Tilt-In-Space (TIS) functionality promotes increased support and improved positioning. This allows caregivers to position the user for optimal comfort. Adjustable, elevating legrests allow for precise leg positioning.



#### **INCREASED HEAD SUPPORT**

The easy-to-adjust, supportive headrest offers the user superior head support, while the gently contoured backrest facilitates posture and positioning.

### **SUPPORTIVE & COMFORTABLE**

Padded armrests, elevating legrests & a supportive headrest ensure that users of the REHAB RS are supported and comfortable.

#### **ADVANCED COMFORT**

Breathable PU coated multi-stretch fabric on seat and back cushions ensure optimal skin microclimate, comfort and improve pressure care outcomes.



### **EASY TO CLEAN**

Wipe clean surfaces ensure infection control compliance.



### **SAFETY AT ITS CORE**

Padded armrests. elevating legrests & a supportive headrest ensure that users of the REHAB RS remain safe and secure.



Aspire REHAB RS is crash tested to AS/NZS3696.19







SEAT	WIDTH	

410 - 460 mm (16" - 18")

460 - 510 mm (18" - 20")

510 - 560 mm (20" - 22")

MWS449600 MWS449610 MWS449620

CODE









### aspire ASSIST 2 Everyday

The Aspire ASSIST 2 is a versatile and robust self-propelling wheelchair, designed to meet the rigorous demands of Community, Hire, Hospital and Aged Care environments. The Aspire ASSIST 2 is a reliable and comfortable solution with various accessories available to suit the needs of individuals and caregivers alike.





### **FEATURES**

Wheels:

Folding Steel Frame Frame:

Swing-away, Removable, Legrest: (Elevating / Articulating optional accessory)

Height Adjustable Footrest:

**Armrest:** Swing-back, Removable

Quick Release, Solid 24" Tyres

8", Height Adjustable **Castors:** 

**Brakes:** Push-to-lock

Fixed, Light Padding Seat: **Backrest:** Fixed, Light Padding

**Upholstery**: Dacron Fire Retardant Fabric

**Cushion:** Optional Accessory

Weight: From 17.3kg

### **ROBUST & RELIABLE**

With a strong steel frame, removable swing-away legrests and quick release self-propelling rear wheels, the Aspire ASSIST 2 is a practical yet robust patient transport solution.

### **CATERS TO A WIDE VARIETY OF ENVIRONMENTS**

The large, puncture-proof wheels ensure that the Aspire ASSIST 2 handles varied terrain with ease.

### LOW MAINTENANCE FOLDING

Solid rear tyres and a centre cross brace design offer a low maintenance and portable mobility solution within a facility, hire or community environment.

SEAT WIDTH	CODE
350 mm (14")	MWS449300
400 mm (16")	MWS449310
450 mm (18")	MWS449320
500 mm (20")	MWS449330









\*For Detailed Features, Specifications and Accessories see pages 14 - 20



The Aspire ASSIST 2 WARD Vinyl wheelchair has all the features of the ASSIST 2, but with durable hospital grade vinyl, suitable for the hospital & clinic environment. The ASSIST 2 WARD Vinyl has been carefully designed with fully welded seams and concealed mounting of upholstery to ensure that rigorous infection control standards can be met.





### **FEATURES**

Folding Steel Frame Swing-away, Removable Legrest: (Elevating / Articulating optional accessory)

Height Adjustable Footrest:

Swing-back, Removable Armrest:

Wheels: Quick Release, Solid 24" Tyres

8", Height Adjustable **Castors:** 

Push-to-lock **Brakes:** 

Fixed, Padded, Fire Retardant Vinyl Seat:

Fixed, Padded, Fire Retardant Vinyl Backrest:

**Upholstery:** Hospital Grade Fire Retardant Vinyl

**Cushion:** Optional Accessory

Weight: From 17.3kg

Simple Frame Fix Mod to Stop Security:

Chair Being Folded (Available as option on request)

### **INFECTION CONTROL FOCUS**

Durable hospital vinyl that is easy to wipe clean

Fully welded seams to inhibit bacterial growth

Concealed mounting of upholstery to prevent fluid ingress

### **ASSET SECURITY**

The centre cross-brace of the ASSIST 2 WARD can be customised to fix the frame for Hospital Asset Security.

### **DURABLE TRANSPORT SOLUTION**

The ASSIST 2 WARD Vinyl is a versatile transport wheelchair. Quick release wheels with solid, maintenance-free tyres provide on-call reliability and are suitable for use in common areas, corridors, wards, bathrooms and outdoors.













\*For Detailed Features, Specifications and Accessories see pages 14 - 20



# aspireTRANSIT 2 Transporter

The Aspire TRANSIT 2 wheelchair is a versatile and robust transport wheelchair that is propelled by an attendant or carer. The Aspire TRANSIT 2 is a reliable and comfortable solution, with various accessories available to suit the needs of individuals and carers in the Community, Hospital or Aged Care environments.





### **FEATURES**

**Upholstery:** 

Frame: Folding Steel Frame

Swing-away, Removable, Legrest: (Elevating / Articulating optional accessory)

Height Adjustable Footrest:

**Armrest:** Swing-away, Removable

Wheels: Quick Release, Solid 12" Tyres

**Castors:** 8", Height Adjustable

**Brakes:** Attendant Push-to-lock

Seat: Fixed, Light Padding

**Backrest:** Fixed, Light Padding

Dacron Fire Retardant Fabric

**Cushion:** Optional Accessory

Weight: From 16.4kg

### **SWING-AWAY ARMRESTS**

The padded armrests are swing-away and removable to facilitate the user when transferring in and out of the chair.

### **DURABLE TRANSPORT SOLUTION**

The Aspire TRANSIT 2 is a versatile transport wheelchair, with rear 12 inch puncture-proof, transit wheels to allow an attendant or carer to easily navigate a client to their destination.

#### **FOLDING DESIGN**

The centre cross-brace design allows for the Aspire TRANSIT 2 to be folded up for unoccupied transport or storage within a facility, hire or community environment.

SEAT WIDTH	CODE
400 mm (16")	MWS449410
450 mm (18")	MWS449420
500 mm (20")	MWS449430













### aspire LITE TRANSIT

The Aspire LITE TRANSIT is an lightweight wheelchair ideal for carer assisted transport. The compact lightweight frame makes it easy to transfer in and out of the car. Attendant brakes and 12 inch rear wheels assist the carer in negotiating indoor and outdoor terrain smoothly and safely. While the height adjustable armrests allow the user close access to tables or quick adjustment for comfort.



The Aspire LITE is an 'ultra lightweight' wheelchair that is ideal for occasional use. The Aspire LITE is designed with the carer in mind. The compact, lightweight frame makes it easy to transfer in and out of a car. The push button, height adjustable armrests make it versatile, allowing the user to be positioned at a table and quickly adjusted for comfort.



### **FEATURES**

**SAFETY** 

CHAIR

TRANSIT LITE

handling effort.

Folding Aluminium Frame Frame: Legrest: Swing-away & Removable

**Armrest:** Height Adjustable Wheels: Solid 12" Tyres **Castors:** 6" Height

Attendant Brakes **Brakes:** & Push-to-lock Brakes **Upholstery:** Padded Dacron Fabric

Weight: Chair Weight 11.6kg

**SEAT WIDTH** 

460 mm (18")

### HEIGHT ADJUSTABI F ARMRESTS &





#### **FEATURES**

Frame: Folding Aluminium Frame Legrest: Swing-away & Removable

Height Adjustable **Armrest:** Wheels: Solid 8" Tyres

**Castors:** 6" Height Push-to-lock **Brakes:** 

**SAFETY & STORAGE** 

Safety lap belt & rear

**ULTRA LIGHTWEIGHT** 

minimal manual handling.

At 9.5kg, allows for

storage pocket

Upholstery: Padded Dacron Fabric Chair Weight 9.5kg Weight:

HEIGHT

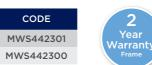
ADJUSTABLE

### **TRANSPORTABLE**

Safety lap belt & Easily folded due to it's attendant brakes centre cross brace design. The attendant handles can LIGHTWEIGHT also be folded down, taking Reduced manual

CODE

up minimal car space.





1300 133 120







**TRANSPORTABLE** 

Easily folded due to it's

up minimal car space.

centre cross brace design.

The attendant handles can

also be folded down, taking









	SUITS								
DESCRIPTION								À.	À
	Evoke 2	Evoke 2	Rehab RX	Rehab RX	Rehab RS	Assist 2	Transit 2	Lite Transit	Lite
Aluminium		Evoke 2 JNR	JNR						
Steel									
Folding									
SEAT									
Depth adjustable									
Width adjustable									
Cushion included									
WHEELS									
Quick release									
Solid tyres									
24" wheels									
20" wheels									
12" wheels									
8" wheels									
LEGRESTS									
Swing-away	•	•						•	•
Removable									
Padded									
Elevating - Articulating									
Elevating									
ARMRESTS									
Swing-away	•	•				•			
Removable									
Height adjustable									•
Depth adjustable									
BACKREST									
Height adjustable back canes	•	•							
Tension adjustable backrest									
BRAKES									
Drum Brakes				•	•				
Attendant Brakes									
OTHER FEATURES									
Self-propelled				•	•	•			
Attendant-propelled only									
Tilts									
Reclines									
Crash tested									

### TECHNICAL SPECIFICATIONS

CODE	SEAT WIDTH	OVERALL WIDTH	SEAT DEPTH	SEAT HEIGHT	BACKREST HEIGHT	ARMREST HEIGHT	MINIMUM CHAIR WEIGHT	S.W.L
EVOKE 2				<b>\$</b>	<b>†</b>	<b>†</b>	KG	KG
MWS449500	350 mm (14")	560 mm	400 - 475 mm	440 - 480 mm	430 - 490 mm	205 - 225 mm	From 14.8 kg	140 kg
MWS449510	400 mm (16")	610 mm	400 - 475 mm	440 - 480 mm	430 - 490 mm	205 - 225 mm	From 14.9 kg	140 kg
MWS449520	450 mm (18")	660 mm	400 - 475 mm	440 - 480 mm	430 - 490 mm	205 - 225 mm	From 15.0 kg	140 kg
MWS449530	500 mm (20")	710 mm	400 - 475 mm	440 - 480 mm	430 - 490 mm	205 - 225 mm	From 15.1 kg	140 kg
MWS449540 (HD)	570 mm (22")	780 mm	400 - 475 mm	440 - 480 mm	430 - 490 mm	205 - 225 mm	From 16.0 kg	180 kg
MWS449550 (HD)	610 mm (24")	820 mm	400 - 475 mm	440 - 480 mm	430 - 490 mm	205 - 225 mm	From 16.2 kg	180 kg
EVOKE 2 JNR			<b>→</b>	<b>\$</b>	<b>†</b>	<b>†</b>	KG	KG
MWS449560	300 mm (12")	510 mm	300 - 375 mm	360 - 410 mm	430 - 490 mm	205 - 225 mm	14 kg	140 kg
REHAB RX JNR	<u> </u>	<u> </u>		<b>\$</b>	<b>†</b>	<b>†</b>	KG	KG
MWS449630	320 - 370 mm (13"- 15")	600 mm	440 - 490 mm	Front = 410 - 440 mm Rear = 400 - 475 mm	460 - 710 mm	310 - 460 mm	39.5 kg	180 kg
REHAB RX	<b>□</b>	<b>□</b>		<b>↑</b>	<b>\$</b>	<b>†</b>	KG	KG
MWS449710	410 - 460 mm (16" - 18")	690 mm	440 - 530 mm	Front = 410 - 440 mm Rear = 400 - 475 mm	460 - 710 mm	310 - 460 mm	41 kg	180 kg
MWS449720	460 - 510 mm (18" - 20")	740 mm	440 - 530 mm	Front = 410 - 440 mm Rear = 400 - 475 mm	460 - 710 mm	310 - 460 mm	43 kg	180 kg
MWS449740	510 - 560 mm (20" - 22")	790 mm	470 - 560 mm	Front = 410 - 440 mm Rear = 400 - 475 mm	460 - 710 mm	310 - 460 mm	47.2 kg	180 kg
REHAB RS	<b>□</b>	<b>□</b>	**	<b>***</b>	<b>\$</b>	<b>†</b>	KG	KG
MWS449600	410 - 460 mm (16" - 18")	690 mm	440 - 530 mm	Front = 410 - 440 mm Rear = 400 - 475 mm	460 - 710 mm	310 - 460 mm	40.7 kg	180 kg
MWS449610	460 - 510 mm (18" - 20")	740 mm	440 - 530 mm	Front = 410 - 440 mm Rear = 400 - 475 mm	460 - 710 mm	310 - 460 mm	42.5 kg	180 kg
MWS449620	510 - 560 mm (20" - 22")	790 mm	470 - 560 mm	Front = 410 - 440 mm Rear = 400 - 475 mm	460 - 710 mm	310 - 460 mm	46.7 kg	180 kg

ote: Seat height for REHAB RS, RX, RX JNR, EVOKE 2 & EVOKE 2 JNR is without seat cushion. Standard seat cushion height is 100 m

www.aspirecare.com.au 1300 133 120

### TECHNICAL SPECIFICATIONS

CODE	SEAT WIDTH	OVERALL WIDTH	SEAT DEPTH	SEAT HEIGHT	BACKREST HEIGHT	ARMREST HEIGHT	MINIMUM CHAIR WEIGHT	S.W.L
ASSIST 2	<b>→</b>	<b>→</b>		<b>\$</b>	<b>†</b>	<b>†</b>	KG	KG
MWS449300	350 mm (14")	570 mm	400 mm	460 - 500 mm	440 mm	210 mm	17.3 kg	140 kg
MWS449310	400 mm (16")	620 mm	400 mm	460 - 500 mm	440 mm	210 mm	17.5 kg	140 kg
MWS449320	450 mm (18")	670 mm	400 mm	460 - 500 mm	440 mm	210 mm	17.7 kg	140 kg
MWS449330	500 mm (20")	720 mm	400 mm	460 - 500 mm	440 mm	210 mm	17.9 kg	140 kg
MWS449340 (DELUXE VINYL)	350 mm (14")	570 mm	400 mm	460 - 500 mm	440 mm	210 mm	17.4 kg	140 kg
MWS449350 (DELUXE VINYL)	400 mm (16")	620 mm	400 mm	460 - 500 mm	440 mm	210 mm	17.6 kg	140 kg
MWS449360 (DELUXE VINYL)	450 mm (18")	670 mm	400 mm	460 - 500 mm	440 mm	210 mm	17.8 kg	140 kg
MWS449370 (DELUXE VINYL)	500 mm (20")	720 mm	400 mm	460 - 500 mm	440 mm	210 mm	18 kg	140 kg
MWS449380 (HD DELUXE VINYL)	570 mm (22")	790 mm	400 mm	460 - 500 mm	440 mm	210 mm	18.9 kg	180 kg
MWS449390 (HD DELUXE VINYL)	610 mm (24")	830 mm	400 mm	460 - 500 mm	440 mm	210 mm	19.2 kg	180 kg
TRANSIT 2	<b>*</b>	<b>+</b>	**	<b>‡</b>	<b>†</b>	<b>†</b>	KG	KG
MWS449410	400 mm (16")	540 mm	400 mm	460 - 500 mm	440 mm	210 mm	16.4 kg	140 kg
MWS449420	450 mm (18")	590 mm	400 mm	460 - 500 mm	440 mm	210 mm	16.6 kg	140 kg
MWS449430	500 mm (20")	640 mm	400 mm	460 - 500 mm	440 mm	210 mm	16.8 kg	140 kg
LITE TRANSIT				<b>†</b>	\$	<b>†</b>	KG	KG
MWS442301	460 mm (18")	600 mm	400 mm	460 mm	465 mm	235 mm	11.6 kg	120 kg
LITE	<b>→</b>			\$	<b>‡</b>	<b>‡</b>	KG	KG
MWS442300	460 mm (18")	550 mm	400 mm	460 mm	465 mm	235 mm	9.5 kg	120 kg

### **ACCESSORIES**











BASE FRAME EXTENSION KITS

STUMP SUPPORT

**ELEVATING LEGRESTS** 

















**DEPTH & HEIGHT ADJUSTABLE** ARMRESTS

CALF STRAP

**GUTTER ARMRESTS** 











SAFETY LAP BELT

**BRAKE EXTENSION LEVERS** 

THERAPIST-FRIENDLY, TOOL-FREE ADJUSTMENT KIT LATERAL CHEST SUPPORT











**IV POLE** 



**EXTENDED BACK CANES** 

### ACCESSORIES MATRIX

					SUITS			
CODE	DESCRIPTION	Evoke 2	Evoke 2 JNR	Rehab RX JNR	Rehab RX	Rehab RS	Assist 2	Transit 2
ELEVATING L	EGRESTS							
WCA848100	Elevating Legrest - Left - 300/320/350/400/410mm	•	•	•		0		•
WCA848110	Elevating Legrest - Right - 300/320/350/400/410mm	•	•	•		0		
WCA848120	Elevating Legrest - Left - 450/460/500/510mm					0	•	•
WCA848130	Elevating Legrest - Right - 450/460/500/510mm	•				0		
WCA848140	Elevating Legrest - Left - 570/610mm	•					•	
WCA848150	Elevating Legrest - Right - 570/610mm	•						
ADVANCED A	RTICULATING ELEVATING LEGRESTS							
WCA848160	Elevating Legrest - Articulating - Left - 300/320/350/400/410mm	•		0	0			•
WCA848170	Elevating Legrest - Articulating - Right - 300/320/350/400/410mm	•	•	0	0	•		
WCA848180	Elevating Legrest - Articulating - Left - 450/460/500/510mm				0		•	•
WCA848190	Elevating Legrest - Articulating - Right - 450/460/500/510mm	•			0	•		
WCA848200	Elevating Legrest - Articulating - Left - 570/610mm	•						
WCA848210	Elevating Legrest - Articulating - Right - 570/610mm	•					•	
STUMP SUPPO	ORTS							
WCA848220	Stump Support - Left - Silver - 300/320/350/400/450mm	•		•				•
WCA848230	Stump Support - Right - Silver - 300/320/350/400/450mm	•	•	•	•	•		
WCA848240	Stump Support - Left - Silver - 500/550/570/610mm							•
WCA848250	Stump Support - Right - Silver - 500/550/570/610mm				•	•		
WCA848260	Stump Support - Extension Bracket - Silver							•
OXYGEN BOT	TLE HOLDERS							
WCA848290	Oxygen Bottle Holder	•	•					
WAA695600	Oxygen Bottle Bag			•	•	•		
BRAKE EXTE	nsions							
WCA848310	Brake Extension Lever - Left	•	•				•	
WCA848320	Brake Extension Lever - Right	•	•				•	•
LATERAL SUF	PPORTS							
WCA848430	Lateral Chest Support Assembly - Left	•	•					
WCA848440	Lateral Chest Support Assembly - Right	•	•					

### O - Standard Feature Included

### ACCESSORIES MATRIX

CONTOURED PADDED OVERLAYS  WCA848330 Contoured Padded Overlay - 350mm Wide  WCA848351 Contoured Padded Overlay - 400mm Wide  WCA848350 Contoured Padded Overlay - 400mm Wide  WCA848350 Contoured Padded Overlay - 500mm Wide  WCA848350 Contoured Padded Overlay - 400mm Wide  WCA848350 Contoured Padded Overlay - 500mm Wide  WCA848360 Contoured Padded Overlay - 500mm Wide  WCA84850 Rear Wheels w/Drum Brakes Kit - 20in  W						SUITS			
WCA848530 Contoured Padded Overlay - 350mm Wide WCA848540 Contoured Padded Overlay - 450mm Wide WCA848550 Contoured Padded Overlay - 450mm Wide WCA848560 Contoured Padded Overlay - 500mm Wide WCA848570 Depth & Height Adjustable Armrest - Left WCA848580 Depth & Height Adjustable Armrest - Right GUTTER ARMRESTS WCA848640 Outloor Armrest Pad - Left WCA848640 Gutter Armrest Pad - Bright DRUH BRAKES WCA848510 Rear Wheels w/Drum Brakes Kit - 26in WCA84850 Rear Wheels w/Drum Brakes Kit - 26in WCA84850 Rear Wheels w/Drum Brakes Kit - 26in DEPTH EXTENSIONS WCA848500 Rear Wheels w/Drum Brakes Kit - 26in DEPTH EXTENSIONS WCA848500 Rear Wheels w/Drum Brakes Kit - 26in WCA848500 Re	CODE	DESCRIPTION	Evoke 2	Evoke 2 JNR	Rehab RX JNR	Rehab RX	Rehab RS	Assist 2	Transit 2
WCA84830 Contoured Padded Overlay - 400mm Wide  WCA848350 Contoured Padded Overlay - 500mm Wide  WCA848360 Contoured Padded Overlay - 500mm Wide  WCA848360 Contoured Padded Overlay - 570mm Wide  WCA84830 Contoured Padded Overlay - 570mm Wide  DEPTH A HEIGHT ADJUSTABLE ARMRESTS  WCA84830 Depth & Height Adjustable Armrest - Left  WCA84840 Depth & Height Adjustable Armrest - Right  GUTTER ARMRESTS  WCA84840 Gutter Armrest Pad - Left  WCA84840 Gutter Armrest Pad - Right  DRUM BRAKES  WCA84850 Rear Wheels w/Drum Brakes Kit - 20in  WCA84850 Base Frame Extension Kit - 50mm - Black  WCA84850 Base Frame Extension Kit - 50mm - Black  WCA84850 Therapist-Friendly Tool-Free Adjustment Kit  WCA84850 Meal Tray - 220mm to 410mm  WCA84850 Meal Tray - 220mm to 410mm  WCA84850 Meal Tray - 220mm to 510mm  WCA84850 Near Meals Souther Style  WCA84850 Safety Lap Belt - Metal Seatbelt Buckle  WCA84850 Caff Strap  WCA84850 Caff Strap  WCA84850 Camber Kit	CONTOURED	PADDED OVERLAYS							
WCA848350 Contoured Padded Overlay - 450mm Wirde WCA848380 Contoured Padded Overlay - 500mm Wirde WCA848380 Contoured Padded Overlay - 570mm Wirde WCA848380 Contoured Padded Overlay - 570mm Wirde WCA848380 Contoured Padded Overlay - 510mm Wirde WCA848380 Contoured Padded Overlay - 510mm Wirde WCA848380 Depth & Height Adjustable Armrest - Left WCA848400 Depth & Height Adjustable Armrest - Right GUITER ARMRESTS WCA848400 Gutter Armrest Pad - Left WCA848410 Gutter Armrest Pad - Left WCA848420 Gutter Armrest Pad - Right DRUM BRAKES WCA848510 Rear Wheels w/Drum Brakes Kit - 16in WCA848520 Rear Wheels w/Drum Brakes Kit - 20in WCA848500 Rear Wheels w/Drum Brakes Kit - 24in DEPTH EXTENSIONS WCA848530 Base Frame Extension Kit - 50mm - Black WCA848530 Base Frame Extension Kit - 100mm - Black OTHER WCA84850 Meal Tray - 320mm to 410mm WCA848570 Meal Tray - 320mm to 410mm WCA848570 Meal Tray - 320mm to 510mm WCA848570 Meal Tray - 480mm to 310mm WCA848570 Safety Lap Belt - Metal Seatbelt Buckle WCA848570 Extended Back Cane - Pair - 19/21in WCA848580 Caff Strap WCA848580 Caff Strap WCA848580 Camber Kit	WCA848330	Contoured Padded Overlay - 350mm Wide	•						
WCA848360 Contoured Padded Overlay - 500mm Wide  WCA848370 Contoured Padded Overlay - 510mm Wide  WCA848380 Contoured Padded Overlay - 610mm Wide  DEPTH & HEIGHT ADJUSTABLE ARMRESTS  WCA848390 Depth & Height Adjustable Armrest - Left  WCA848390 Depth & Height Adjustable Armrest - Right  GUTTER ARMRESTS  WCA848390 Gutter Armrest Pad - Left  WCA848410 Gutter Armrest Pad - Left  WCA848410 Gutter Armrest Pad - Right  DRUM BRAKES  WCA848510 Rear Wheels w/Drum Brakes Kit - 16in  WCA848520 Rear Wheels w/Drum Brakes Kit - 20in  WCA848520 Rear Wheels w/Drum Brakes Kit - 24in  DEPTH EXTENSIONS  WCA848530 Base Frame Extension Kit - 50mm - Black  WCA848530 Base Frame Extension Kit - 100mm - Black  OTHER  WCA848550 Therapist-Friendly Tool-Free Adjustment Kit  WCA848550 Meal Tray - 320mm to 410mm  WCA84850 Meal Tray - 320mm to 410mm  WCA848520 Anti-Tip Bars  WCA848520 Safety Lap Belt - Metal Seatbelt Buckle  WCA84850 Safety Lap Belt - Metal Seatbelt Buckle  WCA84850 Caff Strap  WCA84850 Camber Kit	WCA848340	Contoured Padded Overlay - 400mm Wide	•						
WCAB48370 Contoured Padded Overlay - 570mm Wide  WCAB48390 DEPTH & HEIGHT ADJUSTABLE ARMRESTS  WCAB48390 Depth & Height Adjustable Armrest - Left WCAB48390 Depth & Height Adjustable Armrest - Left WCAB48400 Depth & Height Adjustable Armrest - Right GUTTER ARMRESTS  WCAB48410 Gutter Armrest Pad - Left WCAB48410 DRUB BRAKES  WCAB48410 WCAB48450 Rear Wheels w/Drum Brakes Kit - 16in WCAB48510 Rear Wheels w/Drum Brakes Kit - 20in WCAB48500 Rear Wheels w/Drum Brakes Kit - 24in DEPTH EXTENSIONS  WCAB48500 Base Frame Extension Kit - 50mm - Black  WCAB48500 DEPTH STAMP STA	WCA848350	Contoured Padded Overlay - 450mm Wide	•						
WCA848300 Contoured Padded Overlay - 610mm Wide  DEPTH & HEIGHT ADJUSTABLE ARMRESTS  WCA848400 Depth & Height Adjustable Armrest - Left WCA848400 Depth & Height Adjustable Armrest - Right  GUTTER ARMRESTS  WCA848410 Gutter Armrest Pad - Left WCA848420 Gutter Armrest Pad - Right  DRUM BRAKES  WCA848510 Rear Wheels w/Drum Brakes Kit - 16in WCA848520 Rear Wheels w/Drum Brakes Kit - 20in WCA848500 Rear Wheels w/Drum Brakes Kit - 20in  DEPTH EXTENSIONS  WCA848530 Base Frame Extension Kit - 50mm - Black WCA848540 Base Frame Extension Kit - 100mm - Black  OTHER  WCA848550 Therapist-Friendly Tool-Free Adjustment Kit WCA848500 Meal Tray - 320mm to 410mm  WCA848520 Meal Tray - 460mm to 510mm  WCA848520 Meal Tray - 460mm to 510mm  WCA848520 Anti-Tip Bars  WCA848540 Safety Lap Belt - Metal Seatbelt Buckle  WCA8484840 Galf Strap  WCA848480 Camber Kit  WCA848480 Camber Kit  WCA848480 Camber Kit	WCA848360	Contoured Padded Overlay - 500mm Wide							
DEPTH & HEIGHT ADJUSTABLE ARMRESTS  WCA848300 Depth & Height Adjustable Armrest - Left WCA848400 Depth & Height Adjustable Armrest - Right  GUTTER ARMRESTS  WCA848410 Gutter Armrest Pad - Left WCA848420 Gutter Armrest Pad - Right  DRUM BRAKES  WCA848420 Rear Wheels w/Drum Brakes Kit - 16in WCA848520 Rear Wheels w/Drum Brakes Kit - 20in WCA848500 Rear Wheels w/Drum Brakes Kit - 24in  DEPTH EXTENSIONS  WCA848530 Base Frame Extension Kit - 50mm - Black WCA848540 Base Frame Extension Kit - 100mm - Black  OTHER  WCA848550 Therapist-Friendiy Tool-Free Adjustment Kit WCA848550 Meal Tray - 320mm to 410mm WCA848520 Meal Tray - 460mm to 510mm WCA848520 IV Pole WCA848530 Safety Lap Belt - Metal Seatbelt Buckle WCA848530 Safety Lap Belt - Metal Seatbelt Buckle WCA848400 Camber Kit WCA848500 Calf Strap WCA848680 Calf Strap WCA848680 Calf Strap WCA848680 Camber Kit	WCA848370	Contoured Padded Overlay - 570mm Wide	•						
WCA848500 Depth & Height Adjustable Armrest - Left WCA848400 Depth & Height Adjustable Armrest - Right  GUTTER ARMRESTS  WCA848410 Gutter Armrest Pad - Left WCA848410 Gutter Armrest Pad - Right  DRUM BRAKES  WCA848410 Rear Wheels w/Drum Brakes Kit - 16in WCA848510 Rear Wheels w/Drum Brakes Kit - 20in WCA848510 Rear Wheels w/Drum Brakes Kit - 20in WCA848510 Base Frame Extension Kit - 50mm - Black  DEPTH EXTENSIONS  WCA848530 Base Frame Extension Kit - 50mm - Black  WCA848550 Therapist-Friendly Tool-Free Adjustment Kit  OTHER  WCA848550 Therapist-Friendly Tool-Free Adjustment Kit  WCA848550 Therapist-Friendly Tool-Free Adjustment Kit  WCA848550 Therapist-Friendly Tool-Free Adjustment Kit  WCA84850 Meal Tray - 460mm to 510mm  WCA848570 Meal Tray - 460mm to 510mm  WCA84820 IV Pole  WCA848400 Safety Lap Belt - Metal Seatbelt Buckle  WCA848500 Safety Lap Belt - Metal Seatbelt Buckle  WCA848500 Calf Strap  WCA848500 Calf Strap  WCA848500 Camber Kit	WCA848380	Contoured Padded Overlay - 610mm Wide	•						
WCA848400 Depth & Height Adjustable Armrest - Right  GUTTER ARMRESTS  WCA848410 Gutter Armrest Pad - Left  WCA848420 Gutter Armrest Pad - Right  DRUM BRAKES  WCA848510 Rear Wheels w/Drum Brakes Kit - 16in  WCA848520 Rear Wheels w/Drum Brakes Kit - 20in  WCA848530 Rear Wheels w/Drum Brakes Kit - 24in  DEPTH EXTENSIONS  WCA848530 Base Frame Extension Kit - 50mm - Black  WCA848530 Base Frame Extension Kit - 100mm - Black  OTHER  WCA848550 Therapist-Friendly Tool-Free Adjustment Kit  WCA848550 Meal Tray - 320mm to 410mm  WCA848570 Meal Tray - 460mm to 510mm  WCA848200 IV Pole  WCA848200 IV Pole  WCA848200 IV Pole  WCA848400 Safety Lap Belt - Metal Seatbelt Buckle  WCA848500 Calf Strap  WCA848580 Calf Strap  WCA8484800 Camber Kit	DEPTH & HEIG	HT ADJUSTABLE ARMRESTS							
### Company of Company	WCA848390	Depth & Height Adjustable Armrest - Left							
WCA848410         Gutter Armrest Pad - Left           WCA848420         Gutter Armrest Pad - Right           DRUM BRAKES           WCA848510         Rear Wheels w/Drum Brakes Kit - 16in           WCA848520         Rear Wheels w/Drum Brakes Kit - 20in           WCA848500         Rear Wheels w/Drum Brakes Kit - 24in           DEPTH EXTENSIONS           WCA848530         Base Frame Extension Kit - 50mm - Black           WCA848540         Base Frame Extension Kit - 100mm - Black           OTHER           WCA848550         Therapist-Friendly Tool-Free Adjustment Kit           WCA848560         Meal Tray - 320mm to 410mm           WCA848570         Meal Tray - 460mm to 510mm           WCA848200         IV Pole           WCA848300         Safety Lap Belt - Metal Seatbelt Buckle           WCA848400         Extended Back Cane - Pair - 19/21in           WCA848880         Calf Strap           WCA848880         Calf Strap           WCA8488400           Camber Kit	WCA848400	Depth & Height Adjustable Armrest - Right	•						
WCA848420         Gutter Armrest Pad - Right           DRUM BRAKES           WCA848510         Rear Wheels w/Drum Brakes Kit - 16in           WCA848520         Rear Wheels w/Drum Brakes Kit - 20in           WCA848500         Rear Wheels w/Drum Brakes Kit - 24in           DEPTH EXTENSIONS           WCA848530         Base Frame Extension Kit - 50mm - Black           WCA848540         Base Frame Extension Kit - 100mm - Black           OTHER           WCA848550         Therapist-Friendly Tool-Free Adjustment Kit           WCA848550         Meal Tray - 320mm to 410mm           WCA848570         Meal Tray - 460mm to 510mm           WCA848270         Anti-Tip Bars           WCA848820         IV Pole           WCA848480         Extended Back Cane - Pair - 19/21in           WCA848480         Calf Strap           WCA848880         Calf Strap           WCA8488490         Camber Kit	GUTTER ARMI	RESTS							
DRUM BRAKES           WCA848510         Rear Wheels w/Drum Brakes Kit - 16in           WCA848520         Rear Wheels w/Drum Brakes Kit - 20in           WCA848500         Rear Wheels w/Drum Brakes Kit - 24in           DEPTH EXTENSIONS           WCA848530         Base Frame Extension Kit - 50mm - Black           WCA848540         Base Frame Extension Kit - 100mm - Black           OTHER           WCA848550         Therapist-Friendly Tool-Free Adjustment Kit           WCA848560         Meal Tray - 320mm to 410mm           WCA848570         Meal Tray - 460mm to 510mm           WCA848280         IV Pole           WCA848280         IV Pole           WCA848300         Safety Lap Belt - Metal Seatbelt Buckle           WCA848480         Extended Back Cane - Pair - 19/2lin           WCA848880         Calf Strap           WCA848880         Calf Strap           WCA848880         Calf Strap	WCA848410	Gutter Armrest Pad - Left	•						
WCA848510       Rear Wheels w/Drum Brakes Kit - 16in         WCA848520       Rear Wheels w/Drum Brakes Kit - 20in         WCA848500       Rear Wheels w/Drum Brakes Kit - 24in         DEPTH EXTENSIONS         WCA848530       Base Frame Extension Kit - 50mm - Black         WCA848540       Base Frame Extension Kit - 100mm - Black         OTHER         WCA848550       Therapist-Friendly Tool-Free Adjustment Kit         WCA848560       Meal Tray - 320mm to 410mm         WCA848570       Meal Tray - 460mm to 510mm         WCA848280       IV Pole         WCA848300       Safety Lap Beit - Metal Seatbeit Buckle         WCA848470       Extended Back Cane - Pair - 19/21in         WCA848480       Calf Strap         WCA848580       Calf Strap         WCA848490       Camber Kit	WCA848420	Gutter Armrest Pad - Right							
WCA848520       Rear Wheels w/Drum Brakes Kit - 20in         WCA848500       Rear Wheels w/Drum Brakes Kit - 24in         DEPTH EXTENSIONS         WCA848530       Base Frame Extension Kit - 50mm - Black         WCA848540       Base Frame Extension Kit - 100mm - Black         WCA848550       Therapist-Friendly Tool-Free Adjustment Kit         WCA848560       Meal Tray - 320mm to 410mm         WCA848570       Meal Tray - 460mm to 510mm         WCA848270       Anti-Tip Bars         WCA848300       Safety Lap Belt - Metal Seatbelt Buckle         WCA848470       Extended Back Cane - Pair - 19/2tin         WCA848480       Headrest Assembly - Deluxe Style         WCA848480       Calf Strap         WCA848490       Camber Kit	DRUM BRAKE	s							
WCA848500         Rear Wheels w/Drum Brakes Kit - 24in           DEPTH EXTENSIONS           WCA848530         Base Frame Extension Kit - 50mm - Black           WCA848540         Base Frame Extension Kit - 100mm - Black           OTHER           WCA848550         Therapist-Friendly Tool-Free Adjustment Kit           WCA848560         Meal Tray - 320mm to 410mm           WCA848570         Meal Tray - 460mm to 510mm           WCA848270         Anti-Tip Bars           WCA848280         IV Pole           WCA848300         Safety Lap Belt - Metal Seatbelt Buckle           WCA848470         Extended Back Cane - Pair - 19/2lin           WCA848480         Headrest Assembly - Deluxe Style           WCA848580         Calf Strap           WCA848490         Camber Kit	WCA848510	Rear Wheels w/Drum Brakes Kit - 16in		•					
DEPTH EXTENSIONS           WCA848530         Base Frame Extension Kit - 50mm - Black           WCA848540         Base Frame Extension Kit - 100mm - Black           OTHER           WCA848550         Therapist-Friendly Tool-Free Adjustment Kit           WCA848560         Meal Tray - 320mm to 410mm           WCA848570         Meal Tray - 460mm to 510mm           WCA848270         Anti-Tip Bars           WCA848280         IV Pole           WCA848300         Safety Lap Belt - Metal Seatbelt Buckle           WCA848470         Extended Back Cane - Pair - 19/21in           WCA848480         Headrest Assembly - Deluxe Style           WCA848580         Calf Strap           WCA8484840         Camber Kit	WCA848520	Rear Wheels w/Drum Brakes Kit - 20in		•	0				
WCA848530         Base Frame Extension Kit - 50mm - Black           WCA848540         Base Frame Extension Kit - 100mm - Black           OTHER           WCA848550         Therapist-Friendly Tool-Free Adjustment Kit           WCA848560         Meal Tray - 320mm to 410mm           WCA848570         Meal Tray - 460mm to 510mm           WCA848270         Anti-Tip Bars           WCA848280         IV Pole           WCA848300         Safety Lap Belt - Metal Seatbelt Buckle           WCA848480         Extended Back Cane - Pair - 19/2lin           WCA848480         Headrest Assembly - Deluxe Style           WCA848580         Calf Strap           WCA8484890         Camber Kit	WCA848500	Rear Wheels w/Drum Brakes Kit - 24in	•			0	0		
WCA848540         Base Frame Extension Kit - 100mm - Black           OTHER           WCA848550         Therapist-Friendly Tool-Free Adjustment Kit           WCA848560         Meal Tray - 320mm to 410mm           WCA848570         Meal Tray - 460mm to 510mm           WCA848270         Anti-Tip Bars           WCA848280         IV Pole           WCA848300         Safety Lap Belt - Metal Seatbelt Buckle           WCA848470         Extended Back Cane - Pair - 19/21in           WCA848480         Headrest Assembly - Deluxe Style           WCA848580         Calf Strap           WCA848490         Camber Kit	DEPTH EXTEN	ISIONS							
WCA848550         Therapist-Friendly Tool-Free Adjustment Kit         Image: Comparison of the co	WCA848530	Base Frame Extension Kit - 50mm - Black					•		
WCA848550         Therapist-Friendly Tool-Free Adjustment Kit           WCA848560         Meal Tray - 320mm to 410mm           WCA848570         Meal Tray - 460mm to 510mm           WCA848270         Anti-Tip Bars           WCA848280         IV Pole           WCA848300         Safety Lap Belt - Metal Seatbelt Buckle           WCA848470         Extended Back Cane - Pair - 19/21in           WCA848480         Headrest Assembly - Deluxe Style           WCA848580         Calf Strap           WCA848490         Camber Kit	WCA848540	Base Frame Extension Kit - 100mm - Black							
WCA848560       Meal Tray - 320mm to 410mm         WCA848570       Meal Tray - 460mm to 510mm         WCA848270       Anti-Tip Bars         WCA848280       IV Pole         WCA848300       Safety Lap Belt - Metal Seatbelt Buckle         WCA848470       Extended Back Cane - Pair - 19/21in         WCA848480       Headrest Assembly - Deluxe Style         WCA848480       Calf Strap         WCA848490       Camber Kit	OTHER								
WCA848570       Meal Tray - 460mm to 510mm         WCA848270       Anti-Tip Bars         WCA848280       IV Pole         WCA848300       Safety Lap Belt - Metal Seatbelt Buckle         WCA848470       Extended Back Cane - Pair - 19/21in         WCA848480       Headrest Assembly - Deluxe Style         WCA848480       Calf Strap         WCA848490       Camber Kit	WCA848550	Therapist-Friendly Tool-Free Adjustment Kit			•	•	•		
WCA848270 Anti-Tip Bars  WCA848280 IV Pole  WCA848300 Safety Lap Belt - Metal Seatbelt Buckle  WCA848470 Extended Back Cane - Pair - 19/21in  WCA848480 Headrest Assembly - Deluxe Style  WCA848580 Calf Strap  WCA848490 Camber Kit	WCA848560	Meal Tray - 320mm to 410mm							
WCA848300 Safety Lap Belt - Metal Seatbelt Buckle  WCA848470 Extended Back Cane - Pair - 19/21in  WCA848480 Headrest Assembly - Deluxe Style  WCA848580 Calf Strap  WCA848490 Camber Kit	WCA848570	Meal Tray - 460mm to 510mm				•	•		
WCA848300 Safety Lap Belt - Metal Seatbelt Buckle  WCA848470 Extended Back Cane - Pair - 19/21in  WCA848480 Headrest Assembly - Deluxe Style  WCA848580 Calf Strap  WCA848490 Camber Kit	WCA848270	Anti-Tip Bars	•		0	0	0		•
WCA848480 Headrest Assembly - Deluxe Style  WCA848480 Calf Strap  WCA848490 Camber Kit	WCA848280	IV Pole	•	•	•	•	•		
WCA848480 Headrest Assembly - Deluxe Style  WCA848580 Calf Strap  WCA848490 Camber Kit	WCA848300	Safety Lap Belt - Metal Seatbelt Buckle	•	•					
WCA848580 Calf Strap  WCA848490 Camber Kit	WCA848470	Extended Back Cane - Pair - 19/21in	•	•					
WCA848490 Camber Kit	WCA848480	Headrest Assembly - Deluxe Style							
	WCA848580	Calf Strap	•	•	•	•	•		
AAL848590 Security Mod - ASSIST 2 WARD Only	WCA848490	Camber Kit	•	•					
	AAL848590	Security Mod - ASSIST 2 WARD Only						•	

1300 133 120

O - Standard Feature Included



### aspire Associated Products

































Distributed by: